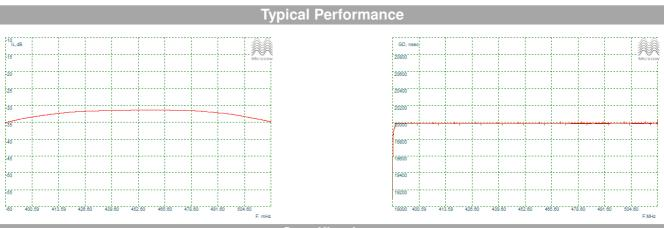
452.6 MHz Delay Line Bandwidth 120 MHz

FEATURES

Low Loss Metal package 20000 ns Delay Low GDR



PRELIMINARY DATA



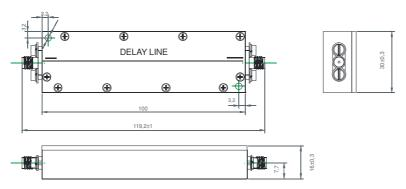
Specifications

Parameter	Unit	Min	Тур	Max
Center Frequency	MHz	-	452.6	-
Incerted loss	dB	-	32	-
Bandwidth@-3dB	MHz	-	120	-
GD	ns	19980	19990	20000
GDR	ns	-	20	-

Notes

- 1. Microsaw OY reserves the right to make changes to the product and corresponding product specifications without notice.
 2. All data is valid for measurements in Microsaw test fixture under Ambient temperature 22 C deg, Input/Output impedance 50 Ohm.
- 3. Maximum continuous power +5 dBm

Case





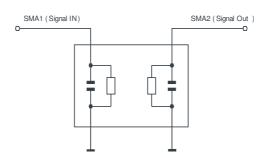


Package Footprint



Matching circuit

Zin=Zout=50 Ohm



No matching required

Additional information

Temperature Range -55.. + 85 C
Substrate 128LNO
Package custom_110v2
MSL Rating not applicable. Hermetic package.

MSL Rating not applicable. Hermetic package Complies with Directive 2002/95/EC (RoHS)

Important Warnings

Electric Sensitive Device

See soldering chart before using

See frequency shifts depending on temperature

Links to Technical Information

Links to Company Information

Soldering profile: www.microsaw.fi/pdf/soldering-chart.pdf
Services: www.microsaw.fi/pdf/soldering-chart.pdf

Frequency shifts: www.microsaw.fi/pdf/frequency-shifts-table.pdf
Contacts: www.microsaw.fi/pdf/frequency-shifts-table.pdf

MICROSAW OY CATALOG

2021

ADDITIONAL NOTES

- 1. Some parts of this publication contain statements about the suitability of our products for certain areas of application. These statements are based on our knowledge of typical requirements that are often placed on our products in the areas of application concerned. We nevertheless expressly point out that such statements cannot be regarded as binding statements about the suitability of our products for a particular customer application. As a rule, Microsaw is either unfamiliar with individual customer applications or less familiar with them than the customers themselves. For these reasons, it is always ultimately incumbent on the customer to check and decide whether an Microsaw product with the properties escribed in the product specification is suitable for use in a particular customer application.
- 2. We also point out that in individual cases, a malfunction of passive electronic components or failure before the end of their usual service life cannot be completely ruled out in the current state of the art, even if they are operated as specifed. In customer applications requiring a very high level of operational safety and especially in customer applications in which the malfunction or failure of a passive electronic component could endanger human life or health (e.g. in accident prevention or life-saving systems), it must therefore be ensured by means of suitable design of the customer (e.g. installation of protective circuitry or redundancy) that no injury or damage is sustained by third parties in the event of malfunction or failure of a passive electronic component.
- 3. We constantly strive to improve our products. Consequently, the product described in this publication may change from time to time. The same is true of the corresponding product specifications. Please check therefore to what extent product descriptions and specifications contained in this publication are still applicable before or when you place an order.